

Sage 300 Construction and Real Estate

Formerly Sage Timberline Office

"We asked around, and one name kept coming up: Sage 300 Construction and Real Estate. They understand our industry. When you have been doing something for as long as Sage has, you get good at it."

> Dennis Donovan, president Tercera Construction

Sage is the right choice

Here's the proof.

- Most widely used software for construction job costing, payroll, estimating, and project management.
- Trusted by more than 50,000 customers and 59% of the ENR Top 400 contractors.
- Over 40 years of construction know-how built in.
- Experienced local partners get you up and running quickly.
- Backed by world-class customer support you can count on.

At the forefront for over 40 years

Running a better business starts with running better software. You've worked hard to get your company where it is today. While investing in new software technology can help you get to the next level, it's not a decision you're about to make lightly. We understand. Fortunately, choosing a new system doesn't have to come down to sprinting ahead, planting your foot, and pushing off into the unknown.

Sage 300 Construction and Real Estate (formerly Sage Timberline Office) is the software you can trust because it's trusted by more construction firms for accounting, estimating, project management, payroll, and job costing than any other construction management solution.

With more than 40 years of industry know how built right in, Sage 300 is the software by which all others in the construction and real estate industries are judged. Instead of taking a leap of faith with a less proven solution, take a leap of confidence with the industry leader: Sage 300 Construction and Real Estate.

.....

"Accurate forecasting with Sage 300 Construction and Real Estate has really improved our cash flow. I can compare work done against the budget and allocate variances. Project managers can prepare projections in an afternoon instead of two or three days."

> Bob Scott, controller Thor Construction

Business without blind spots

Our integrated approach is often imitated but never duplicated. Sage 300 Construction helps construction and real estate businesses run better. It does so by providing total integration through—and insight into—all levels of your organization.

Instead of projects, processes, and workflows getting bogged down by various bottlenecks, information is entered once and flows throughout the system. You'll have immediate access to the critical information you need to make informed decisions with the Executive Dashboard. Plus you'll be able to proactively distribute critical information to those who need it, when they need it most.


By eliminating redundant tasks and data entry, improving collaboration, and providing singlesource access to all your vital business data, Sage 300 Construction makes the wheels of your business spin faster.

Connected

Sage 300 Construction pulls your business together, connecting all aspects of financial management, project management, and day-to-day operations. This connectivity drives business efficiency. What's more, Sage 300 Construction also keeps mobile and field personnel in synch by providing access through smart phones and tablets.

Collaborative

This isn't just about aligning your business to a single software system. It's about creating uninterrupted workflow across all stages of a construction project or property management process. Sage 300 Construction supports the natural workflow of your business and provides the capabilities you need to establish a collaborative environment—with all of your team members working efficiently toward the same goal.



Customizable

Make Sage 300 Construction your own by configuring it to fit your unique needs. You choose which applications you want and build a solution that's the right fit. This way you're not stuck paying for software you won't use. Plus users have the ability to customize screens, data fields, inquires, reports, workflows, toolbars, and more—or use familiar Excel-based reporting tools—dramatically improving personal productivity.

Proactive

Easily stay in the loop with a system that proactively monitors key performance indicators and delivers instant alerts about issues requiring attention. You'll also get the supporting information you need to take action, helping monitor and manage all phases of a project or property.

| Dest-boards Options | Let update: 1/22/2015 9:5518 |
|--|------------------------------|
| Men Deritions Company Profitability • Mo Deritions de Sere | X Delete 🟠 Make Hume |
| JC Job Profit Summary Percent | JC Job Profit Summary Value |
| 3.16 % | \$126,439 |
| | |
| JC Job Profit Trend Percent | JC Job Profit Trend |

Five ways Sage 300 Construction helps you run a better business.

.....

- Enables rich, crossfunctional reports and forecasts that enhance decision making.
- Streamlines workflow by removing bottlenecks and breaking down barriers between organizational departments.
- Minimizes liability in the field and confidently manages vendor and subcontractor compliance.
- Empowers executives with instant snapshots into the health and profitability of the business.
- Improves accountability and efficiency at every level of the organization.
- Use the Sage 300 Construction and Real Estate Executive Dashboard to drive the decision making process and deliver the right information to the right people at the right time.

"We now truly understand what our gross margin is on every job."

John Siamos, finance and administration manager Georgiou Group

Your finances in focus

Accounting is not just about crunching numbers. It's about watching over your company's financial health and making savvy decisions based on sound insight. With Sage 300 Construction Accounts Payable, Accounts Receivable, General Ledger, and Job Cost serving as the backbone of an integrated financial and operations management solution, Sage 300 Construction puts all your business and project metrics in sharp focus so you can maximize profitability. Built-in and customizable reports give you the insight you need to make timely, well-informed decisions. Get the big picture. Drill down to the details. All at a moment's notice. It's a level of insight and information access you'd expect from the industry leader.

Control costs

Accounts Payable puts you in charge of the entire payables process—from the momen invoices come in your door through the approval process and check or credit card payment selection. Invoice entry is simple and efficient. Payment selection is even easier; choose an invoice and pay by any criteria you define. You can also use electronic document management to regain control of your accounts payable workflow and better manage your company's critical documents.

Improve cash flow

Accounts Receivable gives you all the tools you need to stay in touch with clients and on top of receivables to proactively manage your cash position. The software maintains complete client profiles to help you monitor relationships and facilitate timely payments. With integrated payments, you can save time by eliminating duplicate data entry and trips to the bank. Plus you can speed up bill collection, save money on transaction fees, and put money in your hands faster.

Know where you stand

General Ledger provides the multicompany reporting prowess you need to manage more effectively. Whether it's the big picture or granular details, you want immediate answers. Sage 300 Construction gives them to you with rich analytics that provide instant snapshots of your cash position and put your finances in focus. You can even use your financial data in Excel tto create reports that leverage all of features you're familiar with including graphing, charting, and pivot tables.



On the spot job cost

Keep project costs in check every step of the way. The magnitude of factors that contribute to the profitability of a job can be staggering: labor, subcontracts, equipment, materials, retainage, change management, and on and on. With hard dollars at stake, the need for an integrated system to handle this complexity is critical. Sage 300 Construction Job Cost enables you to easily monitor, analyze, and report on all project-related data. Project financials flow from the field to the office instantly so project leaders have the agility and insight required to manage projects profitably.

Make course corrections

Job Cost puts insightful project indicators on the screen in seconds. With realtime access to critical data—such as committed versus actual costs, forecasts, and units in place—business leaders can weigh risks, identify opportunities, and make corrections that prevent job fade and profit erosion.

Manage change

Project changes can quickly derail your ability to turn a profit on a job. Sage 300 Construction empowers project managers to quickly enter, assign, account for, and monitor changes that occur on a project. Updated costs and revenue statuses are automatically reflected in the project's overall budget and revenue forecast.

Handle complexity

Regardless of the complexity of the project, Sage 300 Construction can help handle it with intuitive simplicity. From projects with simple cost structures to those with multisection jobs, multisection job codes, and multiple cost categories, you gain easy access to the insight you need to manage your jobs for optimum profitability.

Improve profitability and cash flow with Sage 300 Construction and Real Estate

- Gain control of project details with integrated job cost capabilities.
- Proactively identify project issues and potential cost overruns and make corrections.
- Compare up-to-the-minute
 actual costs with budgeted costs.
- Easily control RFIs, construction change orders, and change requests.
- Reduce risk with job-level security and an audit trail forevery transaction and entry.
- Find out your cash position instantly and eliminate uncertainty.
- Manage activities across multiple divisions, regions, or companies.

"Sage 300 Construction and Real Estate has enabled us to eliminate duplicate entries, which saves time and eliminates potential errors. What previously took two full-time people a full day now takes one person 45 minutes."

> Anthony Enea, president Ruvin Brothers Artisans and Trades

Project command close at hand

Details, details. Project management software is only as good as its ability to provide easy access to relevant, timely information. With an integrated Project Management solution, Sage 300 Construction doesn't disappoint. The application provides keen insight into day-to-day activities so you can ensure projects remain on schedule and on budget. Along the way you'll be able to identify potential issues before they become problems—reducing risk and increasing project profitability. Instead of letting the details take control of you, take control of the details with Sage 300 Construction and Real Estate Project Management.

Proactive decisions

Your project stakeholders can make confident decisions when they have the right information, in the right format, at the right time. Sage 300 Construction delivers. For example, with the Job Overview Inquiry, you can instantly see the status of contracts, profit, billings, costs, cash, RFIs, and submittals all at once.

Collaborative workflow

Critical to every project's success is keeping everyone involved in the project connected. Sage 300 Construction Project Management standardizes the workflow of your projects and documents, keeping all participants up to date with the latest and greatest information, including: prime contracts, subcontracts, change requests, plans and drawings, submittals, and more.

Intuitive design

Project Management is designed to work the way you do. The software is straightforward and easy to learn because electronic documents mirror many of the paper documents you're using today.



| nin Join 199 10 and Search Type - bype | and to have a destroy from | - 0 | | | | | | |
|--|---|--|---|--|--|--|---|---|
| · · · | | | | | | | | ж |
| | 100 8 1 + + + + | 1 // # %+ | | | | | ALCONG. INCOM | 10.10 |
| Part Accel | | | | | | | | 1 |
| 0 | | | | | | | | 1. |
| 2 Int. | | | | | | | | |
| J00 (| Overview | | | Their | eller Cerchalle | | 12, 2015 | |
| 0 | | | | | | | | |
| 03-00 | H NWFood Warehouse | | | | | | | |
| and the second s | ing Summery | ► Job Con | that Lint | 6 R.F. | too | | | |
| 0 F.B. | | ► Job Info | | | contract Log | | | |
| | lange Request Log | In Labor St | | | mittel Log | | | |
| | mergrandence Log | In Mexiling | Berns Log | It True | smithal Log | | | |
| > Ce | nt Code Breakdown | > Open to | | | | | | |
| | arrent Drawing Log | F Quetes | Due From Vendors | | | | | |
| - Part | surance Log | | | | | | | |
| | | | C-+++ | | | | | |
| Profi | procipation provide | 202 202 40 | Cashi | - Norm | | 40.000 | | |
| Per la | rised gross profit | 363,670 12 | | | | 01.871 | | |
| Per | kting press profit | 290,240 12 | Th. Varia | 108 | | 18.421 | | |
| | and Status | | Billing | | | | | |
| 01 | DAY INVESTIGATION AND AND | 2,481,580 | Cale 1 | 11-CHE | | 06.800 | | |
| | reved contract changes | 151,195 | Cost | to Date | 7 | 107,402 | | |
| | reed contract amount schig contract changes | 2.6+0.090 24.090 | Vana | TCH . | | 28.846 | | |
| | and the second s | | | | | | | |
| 1.00 | Control | Revised Estimate | 177 | Cost | | | | |
| LA | | 001.012 | 24 | 0.401 00 % | Original costs | Ref. | 28.28 | |
| | re Deliting - Delwahald - Tirsterl | 10.1 ABD | | U 001 P % | Gestion could | 1.08 | 26.27 | |
| ananta O amentago O man Management O | Antiburnen Witten A A D D IN B Rentigent (D-Stitlentin | 1 · · · · · · · | 2 A %+ | | | _ | _ | - |
| ngi Mesgeneti 🔹 O | 4 9 0 0 10 0 | it Politiker | 28.51 | 10.03 | | Telefie Cost | alian Juna | ar 10 |
| | 4000 138 | it Politiker | | | - | Tribelle Cook | allan kiyua | 60° (12 |
| gi Meagerant O | 4 9 0 0 10 0 | it Politiker | Coped | Approved | Total | Total Trade | elan kow 70 Cala | Perren |
| ng Maragenet () Mattheogenet () Contest () | Cost Code | Breakdown | Organal | Approved Charges | Totar Estimate | Total | /10 | Perren |
| Management O Add Management O andred O | Cost Code | Breakdown | Organi Elifinati | Approved Changes | | Total | Cents | Annan Edma |
| Management O Add Management O andred O | Cost Code | e holder Breakdown of Mashous conditions conditions | Organi Estimato | Approved Changes | 97.125 | Total | ,70 Cents | Annan Edited |
| Management () d Management () deal () Control () | Cost Code | e fisiker Breakdown ed Washows costribus Costribus Doutene | Organi Dotradu 57.120 5.490 | Apprevent Changes | 57,135 5,050 | Total | 70 Cm/s | Annan Edited |
| Management () Int Management () Intel () Intel () | Cost Code | et Hokker Breakdown et Wathress conditions condition Person Press - General Treason Utilities | Organi Estruto 57.120 5.930 20.229 14.005 | Approved Onerges | 57,135 5,059 20,259 14,858 | Totel Commitmum | 710 Crists 14,367 4,365 26,229 4,385 | Remain Extensi 42 |
| Mangered () Mithergenet () Mal () Mal () | Cost Code Cost Code 0.41 Marky Cost Code 0.41 Marky Chellon 1.40 1.40 | et Insteiner Breakdown of Washinuss Coadmonie Coadmonie Deuter Perste Tempologi Utilies Projet Loanest Tempologi Utilies Projet Loanest | Organi Distrinut 57,135 5,990 20,259 14,055 327 | Appresent Changes | 57,135 5,059 20,259 14,858 167 | Tobe Commitmum | 7/0 Cents 14.367 4.585 20.239 | Annan Editoria 42. 10 |
| n Management () Ball Management () anthal () et Control () | Cost Code | et Hokker Breakdown et Wathress conditions condition Person Press - General Treason Utilities | Organel Estimute 57,135 5,970 20,229 14,989 147,989 | Apprenti Changes | 97.135 5.000 20.239 14.658 147 41.058 | Total Commitmune 2,208 61 | 210 Cents 14.367 4.305 20.239 4.305 175 | Edited Edited 42. 10. |
| Management () Int Management () Intel () Intel () | Cost Code Cost Code 0.41 Marky Cost Code 0.41 Marky Chellon 1.40 1.40 | e Instance Breakdown Of Washowse Conditionse Conditionse Conditionse Primet General Primet General Primet General Primet General | Organi Distrinut 57,135 5,990 20,259 14,055 327 | Approved Onungers | 57,135 5,059 20,259 14,858 167 | Totel Commitmum | 710 Crists 14,367 4,365 26,229 4,385 | Ferrari Editori 42. 11. 41. |
| n Management () Ball Management () anthal () et Control () | 2 (3 (2 ()))))))))) | el Investore Breakdown of Wanhowse CONDITONS Coolenation Investore Program Temporary Unition Program Temporary Unition Program Temporary Unition Program Temporary Unition Program Temporary Unition Program Temporary Unition Program Temporary Unition Program Temporary | Organi Extruste 57:130 5:090 20:290 14:090 14:090 157 44:090 155:377 | Approved Onerges | 57,135 5,000 20,239 14,658 167 41,068 157 41,068 158(,577 720 | Totel Commitment 2,278 61 3,396 | 210 Cash 14,367 4,568 20,259 4,588 175 44,585 | Finners Editor 42. 11. 11. 11. 11. 11. |
| Anagerant O Managerant O wel O Control O | 2 (2) (2) (2) (2) (2) (2) (2) (2) (2) (2 | el Rueshave Breakdown el Rueshaves conditional Conditional Conditional Conditional Parete - carear Teopolary Unition Parete - carear Parete - carear | Organet Estrute 57,120 5,500 10,220 14,000 147,000 105,577 90,479 | 720 | 57.125 5.009 20.209 14.508 157 41.098 155.577 720 90.476 | Totel Commitmum 2.228 61 3.396 61.340 | 210 Cents 54,367 4,585 20,589 4,585 105,589 | Fernen Editori 42. 10. 41. 54. |
| Anagerant O Managerant O wel O Control O | 2 2 2 2 2 2 2 2 2 2 2 2 2 2 2 2 2 2 2 | et Invakor Breakdown et Weshows CONSTONE Counters Hunts - General Hunts - General Hunts - General Hunts - General Hunts - General Counters Find Dennig Counters Endown | Organi Extruste 57:130 5:090 20:290 14:090 14:090 157 44:090 155:377 | | 57,125 5,009 20,229 14,658 167 41,068 157 41,068 152,577 720 90,476 514,648 | Totel Commitmune 2,226 61 3,396 60,340 60,340 | 270 Cests 14,367 4,368 20,239 4,368 4,368 44,358 100,239 100,239 | Ferner Editor 42 11. 41. 41. 41. 41. 41. 41. 41. 41. 41. |
| Management () d Management () deal () Control () | 2 (3) 2 (3) (11) menant [2001:04:0] Cost Code 0.041 Nat Ps 0110(Ns 1.50 1.50 1.50 1.50 1.50 1.50 1.50 1.50 | et Invakor Bireakdown of Norshows Conditional Cooldwinn Persite - County Persite - County C | Organel Extransis 57,130 50,230 14,808 367 44,068 357,377 99,478 140,059 140,059 140,050 140,0 | 720 | 57,125 5,009 20,209 14,508 41,085 41,085 43,577 720 90,475 544,649 90,003 6,501 | Totel Commitmune 2,238 61 3,396 40,515 72,037 4,857 | 270 Cmb 14,367 4,358 20,359 4,358 175 44,356 150,539 154,957 19,265 | Server Edwa 42. 11. 14. 14. 14. 14. 14. 14. 14. 14. 14 |
| Management () Management () Mail () Control () | 2 (3) 2 (3) (1) (3) menant (1) (2) (2) (2) (2) (2) (2) (2) (2) (2) (2) (2) (2) (2) | e Instance Breakdown of Washowse Conditions Conditions Paraba-cennes Par | Oropeal Extracts 5 870 20 209 14 897 44 897 44 897 44 897 190 476 194 595 194 595 194 595 194 595 194 595 194 595 194 595 195 | 720 | 57,125 5,070 20,229 14,658 157 41,008 152,577 725 90,476 544,649 90,025 8,961 3,529 | Totel Constituure 2.226 61 3.396 40.343 40.543 72.017 4.027 8.850 | 270 Cents 14,367 4,586 100,539 4,256 100,539 154,557 100,539 154,557 19,147 19,147 19,147 2,718 4,550 | Fernan Edwa 42. 11. 14. 14. 14. 14. 14. 14. 14. 14. 14 |
| nagenet O Mangenet O K. O Selot O | 2 (2) (2) (2) (2) (2) (2) (2) (2) (2) (2 | el Hindon Bineakdown el Workhoese conditiones conditi | Organel Extransis 57,130 50,230 14,808 367 44,068 357,377 99,478 140,059 140,059 140,050 140,0 | 720 | 57,125 5,009 20,209 14,508 41,085 41,085 43,577 720 90,475 544,649 90,003 6,501 | Totel Commitmune 2,238 61 3,396 40,515 72,037 4,857 | 270 Cmb 14,367 4,358 20,359 4,358 175 44,356 150,539 154,957 19,265 | Fernan Edwa 42. 11. 14. 14. 14. 14. 14. 14. 14. 14. 14 |
| nageneti O Anagenet O A O Adul O | 2 2 2 2 2 2 2 2 2 2 2 2 2 2 2 2 2 2 2 | et Invation Breakdown et Weshinse construction Invation Invation Primts - Generation Primts - Generation Primts - Generation Primts - Generation Primts - Generation Primts - Generation Primts - Generation Construc | Organet Extension 51,120 55,020 20,220 14,680 44,080 153,3777 844,590 6,033,3777 844,590 6,033,3777 844,590 6,033,3777 8,04,590 6,033,3777 8,04,590 8,053 8,055 8,053 8,055 8, | 720 3.740 4.400 | 57,125 5,009 20,229 14,858 187 41,008 155,577 750 90,476 544,649 90,025 8,901 3,259 354,679 | Totel Constituent 2.226 61 3.396 40.345 40.345 72.077 4.027 4.027 4.027 4.027 4.027 2.005,410 | 210 Costs 14,367 19,250 4,356 19,250 44,555 100,559 10 | Server Edwa 42. 19. 19. 19. 19. 19. 19. 19. 19. 19. 19 |
| Negenet O Negenet O No O | Cost Code 0-041 Nor P 0-041 N | el Hindon Bineakdown el Workhoese conditiones conditi | Oropeal Extracts 5 870 20 209 14 897 44 897 44 897 44 897 190 476 194 595 194 595 194 595 194 595 194 595 194 595 194 595 195 | 720 3.740 4.405 #00 | 57,125 5,000 20,229 14,858 182 41,046 155,577 720 90,476 544,649 94,055 544,649 94,055 5,259 354,079 21,436 5,201 | Total Commitmum 2,226 81 3,396 06,343 06,343 06,343 72,077 4,827 4,827 3,8450 2,260 2,260 2,08,440 2,260 2,080 4,000 2,000 4,000 2,000 4,000 2,000 4,000 2,000 4,000 2,000 4,0 | 210 Conta 11,267 20,259 4,255 41,555 41,555 100,259 100,259 101,259 100,259 10 | Ennan Edna 42, 41, 41, 44, 44, 44, 44, 44, 44, 44, 44 |
| Negenet O Negenet O No O | 2 (3) 2 (3) (2) (3) (3) (3) (3) (3) (3) (3) (3) (3) (3 | et Invaktor Breakdown ef Wwehtwes CONDITIONS Counterstein Invations Proposition Propositi | 0rgnet Denal 57,150 5,000 9,0000 9,0000 9,0000 9,0000 9,00000 9,00000000 | 720 3.740 4.400 | 97,135 5,000 20,239 14,608 43,006 43,006 93,439 94,406 94,409 3,540 3,540 2,7485 3,041 2,7485 | Tote Committeen 2,236 61 2,336 01,340 01,340 72,007 4,850 208,440 2,860 900,440 2,200 900 913,552 | 200 Cush 14,567 20,259 4,055 100,259 1 | Environ Editori 42. 43. 44. 44. 44. 44. 44. 44. 44. 44. 44 |
| nageneti O Anagenet O F. O selati O | Cost Code Cost Code Cost Code 0.001 Name 1.001 | ek Instator Bineakdown ed Kreshnese Conditrione Conditrione Conditrione Conditrione Conditione Free Dearway Free Dearway Free Dearway Control banway Control banwa | Cognet Extensis 57:125 20:229 14:488 20:229 14:4888 14:4888 14:4888 14:4888 14:4888 14:4888 14:4888 14:4888 14:4888 14:4888 14:4888 14:4888 14:4888 14:4888 14:48888 14:48888 14:48888 14:488888 14:48888888 14:48888888888 | 720 3.740 4.405 #00 | 57,125 1,040 22,228 14,028 | Total Commitmum 2,226 81 3,396 06,343 06,343 06,343 72,077 4,827 4,827 3,8450 2,260 2,260 2,08,440 2,260 2,080 4,000 2,000 4,000 2,000 4,000 2,000 4,000 2,000 4,000 2,000 4,0 | 2/0 Control 14,269 20,259 4,259 43,505 151,467151,567 151,467151,467 151,467 151,467 151,467 151,467 151,467151,467 151,467 | Enveron Editori 42. 43. 44. 44. 44. 44. 44. 44. 44. 44. 44 |
| Management () d Management () Anal () Control () | 2 (3) 2 (3) (2) (3) (3) (3) (3) (3) (3) (3) (3) (3) (3 | et Invaktor Breakdown ef Newhows CONDITIONS Coolenation Investigent Investigent Investigent Investigent Investigent Converter Investigent Investigent Converter Converter Converter Converter Investigent Converter | 0rgnet Denal 57,150 5,000 9,0000 9,0000 9,0000 9,0000 9,00000 9,00000000 | 700 3.740 4.000 800 802 | 97,135 5,000 20,239 14,608 43,006 43,006 93,439 94,406 94,409 3,540 3,540 2,7485 3,041 2,7485 | Tote Committeen 2,236 61 2,336 01,340 01,340 72,007 4,850 208,440 2,860 900,440 2,200 900 913,552 | 2/5 Conta 34.307 4.408 20.239 4.529 44.529 44.529 100.028 104.029 104.029 104.029 104.029 104.029 105.029 1000 | 887 000 Fermions Extend 42.1 1 1 1 1 1 1 1 1 1 1 1 1 1 1 1 1 1 1 |
| Management () Management () Mail () Control () | 2 0 2 0 1 1 1 1 1 1 1 1 1 1 1 1 1 1 1 1 | ek Instatori Bineakidown ef Weehroese COXETORI Coversen Instatore Instatore Instatore Instatore Instatore Coverse Instatore Instatore Instatore Instatore Coverse Instatore | Original Edwards 57 100 50 200 90 200 90 200 14 80 20 14 80 20 20 50 20 50 20 50 20 50 20 50 50 50 20 50 50 50 20 50 50 | 720 3.740 4.405 #00 | 57,125 5,029 20,229 14,048 141,048 141,048 141,048 141,048 141,048 141,048 141,048 141,048 141,048 141,048 141,048 141,048 142,058 142,058 142,058 143,058 144,058 | Total Commission 2 228 61 3 366 40 343 40 343 40 343 40 345 2 266 3 40 2 266 40 343 2 266 40 343 2 266 40 343 2 266 40 345 40 345 400 40 345 40 345 40 40 345 40 40 40 40 40 40 40 40 40 40 40 40 40 | 200 Conta 4.005 20.005 4.005 4.005 44.005 90.005 91 | Element Element 42. 40. 40. 40. 40. 40. 40. 40. 40. 40. 40 |
| Anagerant O Managerant O wel O Control O | 2 0 0 0 0 0 0 0 0 0 0 0 0 0 0 0 0 0 0 0 | et Invaktor Breakdown ef Newhows CONDITIONS Coolenation Investigent Investigent Investigent Investigent Investigent Converter Investigent Investigent Converter Converter Converter Converter Investigent Converter | 0rgnet Extrate 2017/02 9 (2017) 9 (2017 | 720 3.740 4.000 4.000 4.000 4.000 4.000 5.000 | 57,155 5,059 14,059 14,059 14,059 14,059 14,059 15,059 15,059 15,059 12,459 13,071 122,459 142,759 142,759 142,759 142,759 | Tota Commission 2.228 81 3.386 45.345 45.345 45.345 7.007 4.0777 4.0777 4.0777 4.07777 4.07777777777 | 200 Conta 4.000 4.000 4.000 4.000 4.000 40.000 9.000 9.0000 9.00000 9.00000 9.00000000 | Element Element 42, 1 1 1 1 1 1 1 1 1 1 1 1 1 1 1 1 1 1 1 |
| Management () d Management () Anal () Control () | Cost Code 0.011 100 1000 0.011 10000 0.011 10000 0.011 10000 0.0110000 0 | ek Instatori Bineakidown ef Weehroese COXETORI Coversen Instatore Instatore Instatore Instatore Instatore Coverse Instatore Instatore Instatore Instatore Coverse Instatore | Original Edwards 57 100 50 200 90 200 90 200 14 80 20 14 80 20 20 50 20 50 20 20 50 20 20 50 20 50 20 20 50 20 20 50 200 | 725 3.750 4.60 80 80 812 5.02 | 57,125 5,029 20,229 14,048 141,048 141,048 141,048 141,048 141,048 141,048 141,048 141,048 141,048 141,048 141,048 141,048 142,058 142,058 142,058 143,058 144,058 | Total Commission 2 228 61 3 366 40 343 40 343 40 343 40 345 2 266 3 40 2 266 40 343 2 266 40 343 2 266 40 343 2 266 40 345 40 345 400 40 345 40 345 40 40 345 40 40 40 40 40 40 40 40 40 40 40 40 40 | 200 Conta 4.005 20.005 4.005 40.005 44.005 90.005 9 | Arran Editor 42. 40. 40. 50. 50. 50. 50. 50. 50. 50. 50. 50. 5 |
| Management () d Management () deal () Control () | 2 2 2 2 2 2 2 2 2 2 2 2 2 2 2 2 2 2 2 | et Instance Breakdown et Weshivese CONSTONE Counters Instance Press, Counters Press, Counters Counters Press, Counters Press, Counte | 0rgnet Extrate 2017/02 9 (2017) 9 (2017 | 720 3.740 4.000 4.000 4.000 4.000 4.000 5.000 | 57,155 5,059 14,059 14,059 14,059 14,059 14,059 15,059 15,059 15,059 12,459 13,071 122,459 142,759 142,759 142,759 142,759 | Tota Commission 2.228 81 3.386 45.345 45.345 45.345 7.007 4.0777 4.0777 4.0777 4.07777 4.07777777777 | 200 Conta 4.000 4.000 4.000 4.000 105.0000 105.00000 105.0000 105.00000 105.0000000000 | Annues Extra 42. 41. 41. 41. 41. 41. 42. 42. 5. 5. 5. 5. 5. 5. 5. 5. 5. 5. 5. 5. 5. |
| Management () Int Management () Intel () Intel () | Cost Code 0.041 Name / 0.001 Code 0.041 Code 0 | ek Instance Bineakdown ef Weekhoese CONCINCIE Counterwise Counterwise Final Counter Prints - Colomic Prints - Co | Original Extrade 57 120 5 200 20 200 14 200 20 200 14 200 20 200 14 200 20 200 200 | 720 3.740 4.000 4.000 4.000 4.000 4.000 5.000 | 57,125 5,025 14,025 14,025 14,025 14,025 14,025 14,025 14,025 14,025 15,025 14,025 15,025 14,025 | 1046 Commission 2,229 81 3,396 40,343 40,343 40,343 40,343 40,345 208,440 208,440 1,200 208,440 1,200 208,440 1,200 208,440 1,200 2,000 2, | 200 Conta 4.000 4.000 4.000 4.000 4.000 40.000 95.400 95.5000 95.5000 95.5000 95.5000 95.5000 95.5000 95.5000 95.5000 95.5000 95.5000 95.5000 95.5000 95.5000 95.5000 95.5000 95.50000 95.50000 95.50000000000 | Ferrare Edmu 42. 41. 41. 41. 41. 41. 41. 41. 41. 41. 41 |
| Management () Ind Management () Ind Management () Ind Galanti () | 2 0 2 0 10 10 menuer (000 Core 00000 0 000 0 000 00000 0 000 00000 0 000 00000 0 000 00000 0 000 00000 0 000 000000 | et Instance Breakdown ef Wanhowse CONDITIONS Coolerable Instance Instance Instance Instance Coolerable Instance Instance Instance Instance Coolerable Instance Instance Instance Instance Coolerable Instance Instance Instance Coolerable Instanc | 0-report Extension 9 (7-120 9 (200) 1 | 720 3.740 4.000 4.000 4.000 4.000 4.000 5.000 | 57,125 5,029 22,229 41,029 41,029 41,029 157 151,029 154,049 21,029 154,049 21,029 21, | 1046 Commission 2229 81 3396 46.343 46.343 46.343 46.343 46.343 46.343 46.343 46.343 46.343 46.343 46.343 13.626 2.266 3.626 4.036 13.6266 13.62666 13.62666 13.62666 13.6266666 13.626 | 200 Control 4.000 4.000 4.000 4.000 90.0000 90.00000 90.00000 90.0000 90.00000 90.00000 90.00000000 | Firmers Edmu 42. 44. 44. 44. 44. 44. 44. 44. 44. 44. |
| n Management () Half Management () Instead () and Constrait () | Cost Code e.e.e.e.e.e.e.e.e.e.e.e.e.e.e.e.e.e.e | ek Instatori Bireakdown of Newhores CONSTITUTE Controlle Condition Franz Desming Franz Desming Controlle behauit Dennation Franz Desming Controlle behauit Dennation Franz Desming Controlle behauit Controlle | Original Extrade 57 120 5 200 20 200 14 200 20 200 14 200 20 200 14 200 20 200 200 | 720 3.740 4.000 4.000 4.000 4.000 4.000 5.000 | 57,125 5,025 14,025 14,025 14,025 14,025 14,025 14,025 14,025 14,025 15,025 14,025 15,025 14,025 | 1046 Commission 2,229 81 3,396 40,343 40,343 40,343 40,343 40,345 208,440 208,440 1,200 208,440 1,200 208,440 1,200 208,440 1,200 2,000 2, | 200 Conta 4.000 4.000 4.000 4.000 105.0000 105.00000 105.0000 105.00000 105.0000000000 | Firmers Edmu 42. 44. 44. 44. 44. 44. 44. 44. 44. 44. |
| n Management () Half Management () Instead () and Constrait () | 2 0 2 0 10 10 10 10 10 10 10 10 10 10 10 10 1 | ek Instatori Bireakdown of Newhores CONSTITUTE Controlle Condition Franz Desming Franz Desming Controlle behauit Dennation Franz Desming Controlle behauit Dennation Franz Desming Controlle behauit Controlle | 0-report Extension 9 (7-120 9 (200) 1 | 720 3.740 4.000 4.000 4.000 4.000 4.000 5.000 | 57,125 5,029 22,229 41,029 41,029 41,029 157 151,029 154,049 21,029 154,049 21,029 21, | 1046 Commission 2229 81 3396 46.343 46.343 46.343 46.343 46.343 46.343 46.343 46.343 46.343 46.343 46.343 13.626 2.266 3.626 4.036 13.6266 13.62666 13.62666 13.62666 13.6266666 13.626 | 200 Control 4.000 4.000 4.000 4.000 90.0000 90.00000 90.00000 90.0000 90.00000 90.00000 90.00000000 | Serverse Editor 42. 42. 42. 42. 42. 42. 42. 42. 42. 42. |
| Mangered () Mithergenet () Mal () Mal () | Cost Code 0.041 Name / 0.001 0.041 Name / 0.041 Name / 0.001 0.041 Name / 0.001 0. | ek Instance International ef Watchinese CONCIDIONE Counters Instance Parties - Counters Parties - Counters Counters Counters Parties - Counters Counters Parties - Counters Parties - Counters P | Original Extrate 5 7 100 5 00 200 9 00 200 9 00 200 14 4 500 14 500 1400 14 500 14 500 | 720 3.740 4.000 4.000 4.000 4.000 4.000 5.000 | 97.125 2.505 2.528 14.288 14.288 14.186 191.577 70.0 94.476 94.476 94.476 94.476 15.47 | 1046 Commission 2,2296 81 3,395 4,597 4,59 | 200 Control 14,395 20,299 41,995 151,497 191,4 | Servers Edited 42. 43. 44. 44. 44. 45. 54. 54. 54. 54 |
| Management () d Management () Anal () Control () | Cost Code | el Invantoure Breakdown el Xwantouse CONDITIONE Construction Invantoure Invantoure Invantoure Invantoure Invantoure Converte lantoure Invantoure Converte lantoure Descute in an Converte lantoure Descute in an Descute in an Converte lantoure Descute in an Descute in an Descute Descu | 0-report Extension 9 - 130 9 - 900 9 - | 755 3.710 4.00 400 402 4.00 400 402 4.00 5.00 5.00 5.00 5.00 5.00 5.00 5.00 | 97.126 5.029 20.229 14.686 14.686 19.057 19.047 19. | 546 Conversioner 2.22% 8 3.366 40.343 40.343 40.343 40.343 40.343 40.343 40.343 40.343 40.343 40.445 40.454 40.454 40.454 40.455 | 210 Control 14.202 20.209 44.902 10.209 44.902 10.209 10.2 | Serverse Edited 422 1 1 1 1 1 1 1 1 1 1 1 1 1 1 1 1 1 1 |
| Management () Int Management () Intel () Intel () | Cost Code e.Let 1 war p 14/2 1/2 1/2 1/2 1/2 1/2 1/2 1/2 1/2 1/2 1 | ek Instance International ef Watchinese CONCIDIONE Counters Instance Parties - Counters Parties - Counters Counters Counters Parties - Counters Counters Parties - Counters Parties - Counters P | Original Extrate 5 7 100 5 00 200 9 00 200 9 00 200 14 4 500 14 500 1400 14 500 14 500 | 700 3.740 4.00 4.00 4.00 4.00 4.00 5.00 7.344 | 97.125 2.505 2.528 14.288 14.288 14.186 191.577 70.0 94.476 94.476 94.476 94.476 15.47 | 1046 Commission 2,2296 81 3,395 4,597 4,59 | 200 Control 14,395 20,299 41,995 151,497 191,4 | Element Element 42. 40. 40. 40. 40. 40. 40. 40. 40. 40. 40 |

Deliver projects on time and on schedule with Sage 300 Construction and Real Estate

- Track and manage costs, contracts, and documents—the three pillars of project management.
- Proactively identify project issues as well as potential and real cost overruns and make corrections.
- Mitigate risk by proactively managing subcontractor compliance, lien waivers, certified reports, special permits, punch list completion, and more.
- Easily create, track, and receive important project-related documents.
- Efficiently manage the change process.
- Improve communication and keep all key players in the loop.
- Reduce the risk of litigation through improved communication and documentation.
- Keep projects on schedule and on budget. Customize your desktop with favorite reports and metrics so that project details are always at your fingertips.



Minimize the risk of subcontractor and vendor noncompliance

Construction is a risky business. And while it's impossible to avoid risk entirely, it's critical that construction firms take action to minimize liability for subcontractors and other vendors. Compliance management is like a seatbelt; it's not a matter of if, but when you'll need it. Don't put your business in jeopardy by getting caught unprepared or unprotected.

Sage 300 Construction and Real Estate helps you minimize liability in the field with subcontractor compliance tracking of lien waivers, certified reports, insurance certificates, and more. Define the risk management process for all of your subcontractors and vendors and increase your organization's collective peace of mind.

Stay compliant with Sage 300 Construction and Real Estate

- Ensure you have required compliance items before you pay subs and vendors.
- Give project managers tighter control of the job site with the ability to maintain and track compliance items in the field.
- Securely store and access compliance items when you need them most.
- Proactively monitor compliance status and automatically notify key personnel when issues arise or are imminent.
- Put your files in the cloud for secure access anytime, anywhere.



| | Received | Vendor | Commitment | Туре | Vendor Level | Secondary Vendor | Invoice | Check | Amount | Beceive Selected |
|---|----------|--------|------------|-----------------------|-----------------|-----------------------------|----------|-------|-----------|------------------|
| • | | 100 | 03001-06 | Unconditional Partial | Primary | | 14598 | | 5,000.00 | |
| | | 101 | 03001-07 | Unconditional Partial | Primary | 3 | 14928 | | 4,500.00 | Delete Selected |
| | 1 | 100 | 03001-06 | Unconditional Partial | Secondary | Somento Interiors (NW Portl | 14598 | 24438 | | Send to Vendor |
| | | 601 | 2316 | Unconditional Partial | Primary | | 95963 | 24444 | 20,141.07 | Sero to venou |
| | E13 | 1401 | 2309 | Unconditional Partial | Primary | | 2801 | 24448 | 4,158.00 | Brint |
| | 13 | 100 | | Conditional Partial | Primary | | 5387 | | 1,329.00 | |
| | 13 | 101 | | Conditional Partial | Primary | | 92654658 | | 7,300.00 | Export to Excel |
| | | | | | | | | | | 1 |
| | | 101 | | Conditional Partial | Primary | | 92654658 | | 7,300.00 | Export to Excel |

Don't get caught off guard. Easily track lien waivers, certified reports, insurance, and miscellaneous documents within the centralized Subcontractor Compliance Management hub in Sage 300 Construction and Real Estate.

.....



Set your service department apart from the competition

Keep your customers happy and make sure your technicians are consistently in the right place at the right time with the Sage 300 Construction Service Management application and Sage Service Operations.

Be the service-friendly operation you're meant to be. Track vital information so you have the insight you need to grow profits in the field. Efficiently manage work orders and keep customers coming back for more. By using small job fixed-rate pricing, flat-rate pricing, or markup/discount, your billing process is streamlined like never before. And with a built-in dispatch board, you're able to stay one step ahead for the service team in the field.

Turn service calls into predictable cash flow

Effectively manage service operations and reduce the time to invoice. Integrated Sage Service Operations enables technicians to complete their work in less time and make fewer trips by providing the real-time information they need in the field on any tablet or mobile device.

- Know where you stand on work orders and schedule changes in the field.
- Reduce paperwork and ensure accuracy of work orders.
- Better manage potential new business with the ability to create and track quotes in the field.
- Give customers their own customized, self-service website to request service, check status, and more.

"Over 100 technicians use Sage Service Operations and we're expanding its use to our Controls division. It's a win across the organization. Our technicians love it, our dispatchers love it, and management can clearly see the business value."

> Ken Fleck, vice president Modern Niagra Group, Inc.

| Pad 🐨 | | 10:41 AM techs.sageserviceops.c | om | | 8 90% 💻 |
|----------------------|--|---|--|------------------|------------------|
| bes <mark>tos</mark> | ervice | | | Sage Servic | e Operations |
| Emp. Center | Dashboard Dispatch | Assignments Quotes | Jobs Tools - | Admin - | O |
| | | | | Search | ٩ |
| Assignme | nts | | | | |
| • • | E 0 | | | | Menu - |
| | | | | | |
| MONDAY, SEP | 21, 2015 | | | | Daily Total: 4 ~ |
| 10002 - | Target Superstore 400 Main Street Orlando, FL | Open Air Conditioner | The AC is not workir managers office, Pie service tech ASAP. | | Regular Time: 4 |
| TUESDAY, SEP | 22, 2015 | | | | Daily Total: 5 ~ |
| Work Orders | | | | | 1 |
| 12547 - | Subaru Dealership (Job# 09-013) 1 Main Street North Reading, MA | Open Air Conditioner Opened 8:00 AM - 10:00 AM | Comm Loss on the o Please call 12345 | control System - | Regular Time: 2 |
| 12546 ¥ | Target Warehouse 3201 E Colonial Dr F6 Orlando, FL | Open Air Conditioner Opened 10:00 AM - 12:00 PM | AC blowing warm ai warehouse | r in the | Regular Time: 3 |

Improve communication between office staff and field technicians. Service managers can ensure the accuracy of work orders and assignments. Technicians can check up-to-date schedules and assignments from the field on any mobile device. "We have relied on [Sage] Estimating solutions for 20 years. Other software packages have come and gone over the years, but [Sage] Estimating changes with the times and is a constant tool that's at the core of our projects."

Nick Pera, pre-construction executive Rudolph and Sletten



Better estimates by every measure

Put your best bid forward. To win more work and ensure the profitability of every project, you have to build estimates with more speed and precision than ever before. Let Sage Estimating solutions do the heavy lifting for you. With features like trade-specific databases, Smart Assemblies, and digital plan takeoff support, you'll build bids with quick precision. Best of all, Sage Estimating works in tandem with Accounting, Job Cost, and Project Management. Once a bid is approved, the appropriate data feeds seamlessly into Sage 300 Construction Job Cost and across your business. No data loss. No redundant entry. No wasted effort.

Quick

Turbo-charge your takeoffs. Sage Estimating can slash takeoff time by 50% or more versus manual or genericspreadsheet methods. Choose from a variety of takeoff methods. Then, simply pull individual or groups of items from a variety of industry-specific databases directly into your bid worksheet.

Precise

When you think of Sage Estimating, one word ought to come to mind: Bull's-eye. This integrated module pulls together precise calculations and costs across all aspects of the bid: labor, supplies, subcontractor bids, materials, equipment, and even overhead and profit.

Integrated

By uniting estimating with operations, Sage 300 Construction keeps all team members on the same page, looking at the most current data. With a complete view of the business close at hand including historical data from accounting, estimating, scheduling, and job tracking—you can make more savvy decisions and improve bid accuracy.

Options to meet your unique requirements

Estimating

Estimating Basic: Easy-to-use assembly-based solution

Estimating Standard: Intuitive drag-and-drop technology with RSMeans and Advanced Assembly databases


Estimating Extended: Advanced estimating tools with greater takeoff, analysis, and productivity capabilities

Electronic Takeoff

eTakeoff Dimension: Easy-to-use solution includes time-saving features like pattern and auto-count symbol search

OnCenter's On-Screen Takeoff: Automates takeoff workflow and provides a quality assurance audit trail

Planswift for Sage: Offers drag-and-drop tools to directly pull assemblies and items from Sage Estimating into PlanSwift



Regain control of documents, accounts payable approvals, and more

Eliminate the paper chase. Construction and real estate businesses are document-intensive, to say the least. A given project or property might have several boxes and dozens of file folders filled with various versions of drawings, plans, RFIs, submittals, invoices, lease agreements, rental applications, and contracts. Sage 300 Construction eliminates the paperwork in favor of digital document management. It simplifies and streamlines the way you store, index, retrieve, and route the documents that drive your business. Sage Paperless Construction runs directly with Sage 300 Construction, maintaining all versions of revised documents and providing easy access no matter where you are in the system. With better control of your documents, you'll reduce risk and ensure a clean audit trail.

Storage

Sage Paperless Construction eliminates the paper chase for accounting and operations staff. It gives you control over electronic content and simplifies processes from project start to finish. Easily store, index, retrieve, and automatically route documents throughout your organization for review and approval. Powerful search capabilities allow you to retrieve your documents with lightning-fast results based on your access privileges.

Sharing

Rules-based routing ensures documents are reviewed by the right people in the right sequence every time. The flexible system enables you to designate review teams then route the digital files to all reviewers simultaneously or in a predetermined sequence. This automated workflow helps you avoid unnecessary delays and get paperwork approved faster.

Security

Sage Paperless Construction heightens security by providing total control over who can access or modify documents. Centralized storage of your files also protects your company by eliminating misfiled and misplaceddocuments that can ruin the reputation of your firm and put projects at risk.



Build a system that's right for you

No matter where your organization fits in the building cycle—construction, service and specialty contracting, development, or property management—Sage 300 Construction provides the integrated functionality you need to improve productivity, control, and profits. Build out your Sage 300 Construction system to match your needs. Each application integrates with the rest of Sage 300 Construction to ensure optimum workflow and enable cross-functional data sharing and reporting that drives the best business decisions.



All together now.

Sage 300 Construction and Real Estate provides an integrated, modular approach that connects all the vital aspects of your finances and operations—sharing information, improving business insight, and eliminating redundancy. Build the system that makes the most sense for your organization.



Sage 300 Construction and Real Estate modules

Reporting and Report Designer

With flexible, interactive reporting and inquiry tools, you'll get the real-time information you need for a clear view of your business condition. Backed by numbers you can trust, you'll be well prepared to make sound financial and operational judgments.

- Monitor trends with at-a-glance graphical reports.
- Get accurate, instant answers through interactive inquiries.
- Benefit from instant insight with point-and-click reports.
- Choose from more than 1,400 prebuilt reports or create your own.
- Easily create charts and graphs for additional analysis of trends.
- Place your favorite reports on the main toolbar for easy access.

Property Management

The Property Management module puts the lease document at the heart of your business. The module offers the flexibility you need to manage virtually any lease agreement—including multiple leases per tenant, multiple units per lease, and multiple tenants per lease.

- Enter and edit future lease information as you receive it, then activate the lease at a later date.
- Enter each lease with its own provisions.
- Track pending move-ins and move-outs and simplify lease start and termination with user defined checklists.
- Automatically prorate all charges upon move-in and move-out.
- Stay on top of lease options with virtually unlimited lease-option tracking.
- Track retail sales and calculate overage rents (Advanced Retail offers additional retail functionality).
- * U.S. and Canadian versions

18 www.SageCRE.com



Procurement

Sage 300 Construction Buyout, Purchasing, and Inventory applications keep you on top of all aspects of material management— including generating purchase orders, tracking change orders, issuing receipts, authorizing returns, invoices, and more.

- Simplify the RFQ and material acquisition processes.
- Efficiently handle the buyout process.
- Quickly turn estimate items into desired material groupings and perform the tasks necessary to handle job buyouts.
- Automatically generate and send RFQs to suppliers and subcontractors by email, fax, or printed hard copy.
- Consolidate purchasing and replenish inventory items through a single information source.

Payroll

The integrated Payroll solution reduces the resources and overhead required to process payroll—even in laborintensive organizations. With the flexibility to adapt to your organization and region, it simplifies the way you produce payroll checks, tax reports, union reports, and more.

- Quickly customize timesheets for different departments of your organization.
- Easily monitor and control labor costs with in-depth labor analysis.
- Customize your own checks.
- Import timesheet information from Sage Construction Anywhere or other time-capturing software.
- Maintain proper human resources documentation—70 HR forms are included.
- Take the worry and hassle out of payroll tax compliance with integrated online access to government forms and e-file services.

800-628-6583 19



Additional Sage solutions to help you do more with less

Stay in the loop with your personal activity and business monitor

Sage 300 Construction MyAssistant proactively monitors key performance indicators, providing instant alerts about issues needing attention and the information needed to take action. MyAssistant automatically generates reports, spreadsheets, documents, and email alerts—and distributes this critical information into the hands of those who need it, helping monitor and manage all phases of a project or property. For example, MyAssistant and MyCommunicator work together to help you:

- Identify subcontractors with insurance expiring in 30 days and send them a personalized email requesting an updated certificate.
- Provide each project manager with a list of costs codes that are over budget or close to going over for their jobs.
- Alert affected parties when a change request, RFI, or submittal is overdue.
- Stay connected and informed from within Outlook.

Use Excel as a reporting and productivity tool

Sage 300 Construction Office Connector is a series of applications that automatically connects your Sage 300 Construction data to Excel. This solution can save you hours of time on reporting and analysis tasks using Excel. Best of all, Office Connector is easy to learn and use and comes with a number of prebuilt queries, getting you up and running immediately.

- Take advantage of Excel's flexibility and familiarity for easier reporting, charting, and graphing.
- Reduce the time your company spends on data entry.
- Gain added confidence in your numbers and data.



Manage everything about your payments in one place

Sage offers the most secure and compliant processing solutions in the industry. You get everything to process payments under one roof so you can enjoy better value, security, reliability, and customer service. By offering flexible payment options, your business can improve cash flow. Plus you can:

- Save time and money with integrated check/ ACH and credit/debit card processing.
- Deposit checks electronically without making trips to the bank.
- Accept payments in the field with Sage Mobile Payments.
- Reduce the risk of credit card fraud with PCI-compliant security.
- Manage employee credit card expenditures with the Sage Business Prepaid Visa.


Win more work and deliver superb customer service

Sage CRM gives everyone in your company access to up-to-date customer and prospect information so you can easily manage business development interactions, keep track of quotes and bids, ensure consistent customer service, and earn more business from existing clients.

Manage your fixed assets every step of the way

The trusted industry leader for more than 30 years, Sage Fixed Assets solutions provide comprehensive depreciation calculations, complete asset inventory tracking and reconciliation, full construction-in-progress management, and easy customized reporting. By automatically tracking recent and pending tax legislation then updating accordingly, Sage Fixed Assets takes the worry out of compliance issues and audits. You'll be able to effectively and confidently manage every step of the fixed asset lifecycle—from acquisition to disposal.

800-628-6583 **21**



The Sage customer experience

No software provider has more experience providing a great experience. From the moment Sage made its bold entry into the construction market over 40 years ago, we've been dedicated to helping construction and real estate companies operate more efficiently. But our heritage isn't only about software—it's about how we serve our customers. The Sage customer experience starts with our commitment to delivering personalized and professional service at every stage and continues on as your business grows and its needs change. We make your investment in our solutions easy, beneficial, and rewarding.



Local expertise

Our network of authorized business partners and certified consultants understands the challenges of the construction and real estate industry. Regionally based, these experienced professionals have helped thousands of construction and real estate companies get up and running quickly on Sage 300 Construction—and they provide the ongoing service you need for continued success.

Responsive customer service

We back our solutions with comprehensive customer support, including regular maintenance software updates, 24x7 access to an online knowledgebase, and live chat or phone call with technical support. You can also connect with other Sage product owners through our online community, Sage City. Added peace of mind: 92% of our customers rate Sage 300 Construction support an eight or higher on a ten-point scale.

Flexible training

Sage and our business partners provide multiple training methods for convenience and affordability, including classroom, online instructor-led, online prerecorded Anytime Learning, web seminars, onsite or local training options, and an annual customer conference.

Professional services

Each business has different needs. Working with our business partners, Sage supports implementation and deployment that will help make Sage 300 Construction the perfect fit for your business. We bring extensive product and industry experience to each partnership.

Add-on solutions

Enhance or expand the power of Sage 300 Construction with add-on solutions from Sage. Simplify processes with a paperless environment, mobile time tracking, and payments integration. Gain control with better management of fixed assets, customer relationships, and mobile service operations. In addition, solutions from development partners further enhance your system with capabilities such as field reporting, check printing, and more.

800-628-6583 23



For more information about Sage 300 Construction and Real Estate: Visit: SageCRE.com Call: 800-628-6583

Contact your local Sage 300 business partner

©2015 Sage Software, Inc. All rights reserved. Sage, the Sage logos and the Sage product and service names mentioned herein are registered trademarks or trademarks of Sage Software, Inc., or its affiliated entities. All other trademarks are the property of their respective owners. SPK 14-04161 10/15